## Design and Technology

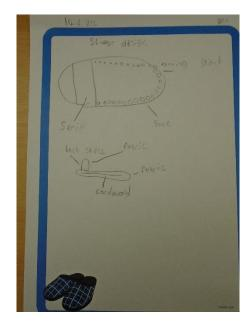
Year 6

## Slippers

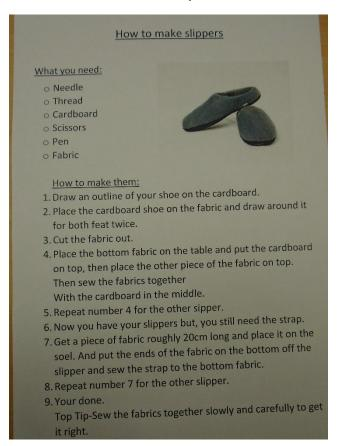
The children were set the task to make a pair of slippers for themselves that had to fit and last for an afternoon.




They were shown a pair of slippers and asked to make a simple design. They had a refresher on how to sew and shown three stitches they could use.



Once they were happy with their design, they drew around their feet on cardboard and cut them out, then picked their material and started sewing. They wrote instructions to leave for the Year 5's for next year.



## They evaluated their slippers.



Mrs Miller inspected the slippers and chose a winner (who was presented with a  $\pm 10$  book token) and the runners up.

